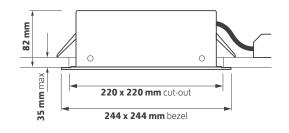


Key Features

- LED illuminated light box
- Ultra-thin bezel designed to minimise visual impact
- ▶ IP54 high transmission acrylic diffuser
- Uniform light distribution
- Back lit design incorporating Tridonic CLE module
- Excellent system efficacy to aid compliance with Building Regulations Part L2
- Life greater than 50,000 hours L80 / F10
- Short circuit, overload and temperature protection

Technical Drawing





Declaration of Conformity available

Ordering Information

Luminaire Output Ilm	Power W	Colour	Model Ref.
475	6	830	125.001
475	6	840	125.002
1025	10	830	125.003
1025	10	840	125.004
1375	16	830	125.005
1375	16	840	125.006

Options


Please select from the options below.

SwitchDIM, DALI or DSI	/ECO
Single Point Connection to an ILEM product	/SPC
3 hour EM conversion	/EM
DALI and self-test EM conversion	/EMD


125 Series Options and Accessories




Options



/ECO SwitchDIM, DALI or DSI



/SPC Single Point Connection to an ILEM product



/EM 3 hour EM conversion



/EMD DALI and Self-test EM conversion